TX7-503C-ST3

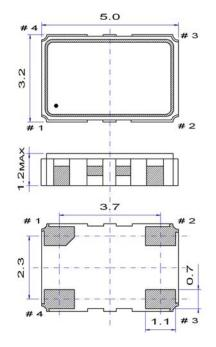
STRATUM III SMD TCXO CMOS



Features

- Applications: transmission, TDM networks, SDH, SONET, wireless communications, IEEE 1588v2, SyncE, STRATUM III, wireless backhaul, metro carrier Ethernet, femtocells, picocells
- Holdover stability: ±0.37 ppm over 24 h
- Overall stability: ±4.60 ppm including 15 years aging
- Output signal: CMOS

Parameter	Specification	
Frequency range	10.000 ~ 26.000 MHz	
Standard frequencies	19.44, 20.00, 25.00 & 26.00 MHz	
Frequency stability:	≤ ±4.60 ppm	overall stability including 15 years aging
vs. temperature	≤ ±0.28 ppm	-40 ~ +85 °C
vs. aging	≤ ±3.0 ppm	15 years
Holdover stability	≤ ±0.37 ppm	over 24 h including supply change of ±5 % and aging
Frequency tolerance ex. factory	$\leq \pm 0.50$ ppm	@ +25 °C
Supply voltage	+3.3 V or +5.0 V	±5 %
Supply current	< 6 mA	
Output signal	CMOS	
Output load	15 pF	±5 %
Tri-state function	pin #1 high or open pin #1 low	pin #3 → oscillation pin #3 → high impedance
Phase noise @ 20.0 MHz carrier frequency	-145 dBc/Hz	@ 10 kHz
Operating temperature range	-20 ~ +70 °C	commercial application
	-40 ~ +85 °C	industrial application
Storage temperature range	-55 ~ +125 °C	
Packaging units	tape & reel tape only	500 or 1'000 pieces < 500 pieces
Customer specifications on request		



Pin function

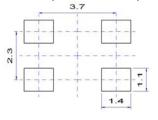
1 Tri-state or not connected

#2 GND

#3 Output

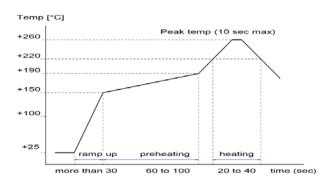
#4 Vdc

Example for solder pattern



Do not design any conductive path between the pattern

Example for IR reflow soldering temperature



2002/95/EC RoHS compliant

01 Nov. 10



